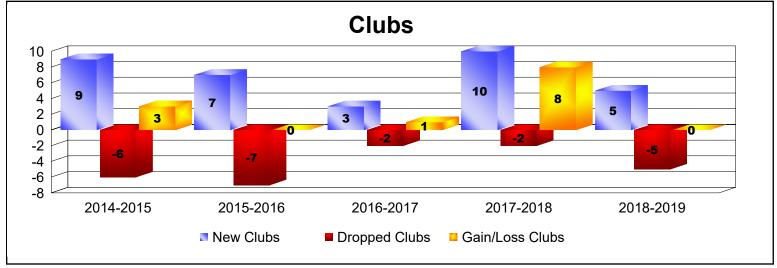
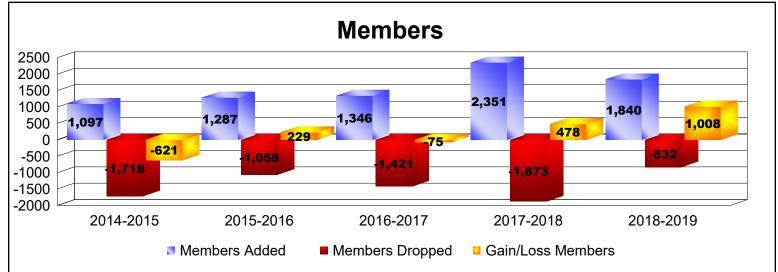
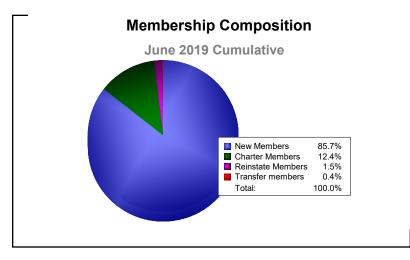
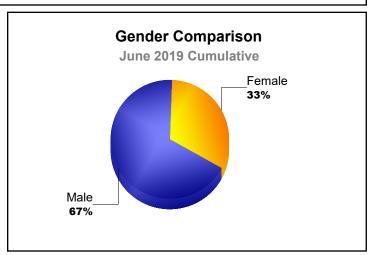
District 324B1 As of June 2019 Cumulative

Year	New Clubs	Dropped Clubs	Gain/ Loss Clubs	New Members	Charter Members	Reinstate Members	Transfer Members	Total Member Added	Total Members Dropped	Gain/ Loss Members
2014-2015	9	-6	3	658	266	154	19	1097	-1718	-621
2015-2016	7	-7	0	694	218	367	8	1287	-1058	229
2016-2017	3	-2	1	847	93	398	8	1346	-1421	-75
2017-2018	10	-2	8	1088	254	932	77	2351	-1873	478
2018-2019	5	-5	0	1576	229	28	7	1840	-832	1008
Average	7	-4	2	973	212	376	24	1584	-1380	204









MBR0065 Page 1 of 1 10/23/2019 1:29:18PM